ENNESSEE

University of Tennessee - Southern

https://utsouthern.edu/

Provider Type

Public

Program Types Offered

Baccalaureate

Post-Baccalaureate

Address

433 W Madison St

Pulaski, TN

Overall Performance

Meets Expectations

What is this metric?

This is a measure of an EPP's overall performance accross the three scored domains in the Report Card: Candidate Profile, Employment, and Provider Impact.

Employment

The Employment domain evaluates a provider's performance in preparing educators to begin and remain teaching in Tennessee public schools.

Performance

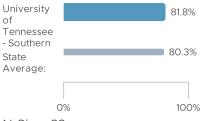
Exceeds

Expectations

What does this mean?

"Does Not Meet Expectations" means the provider received less than 50% of possible points. "Meets Expectations" means the provider received 50-74.9% of possible points. "Exceeds Expectations" means the provider received 75% or more of possible points.

Rate of First-Year Employment in **Tennessee Public Schools**




N-Size: 33

What is this metric?

This metric reports the percentage of cohort members who were employed in Tennessee public schools within one year of completing their preparation program or within one year of enrolling in a job-embedded program.

This metric is unscored

Second Year Retention Rate



State Average: 93.6

N-Size: 16

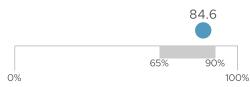
What is this metric?

This metric reports the percentage of first-year employed cohort members who remain teaching in Tennessee public schools for a second year.

What does this mean?

The score of 100 earned this EPP 9 out of 9 points possible.

Third Year Retention Rate



State Average: 78.8

N-Size: 13

What is this metric?

This metric reports the percentage of first-year employed cohort members who remain teaching in Tennessee public schools for three years.

What does this mean?

The score of 84.6 earned this EPP 4.71 out of 6 points possible.